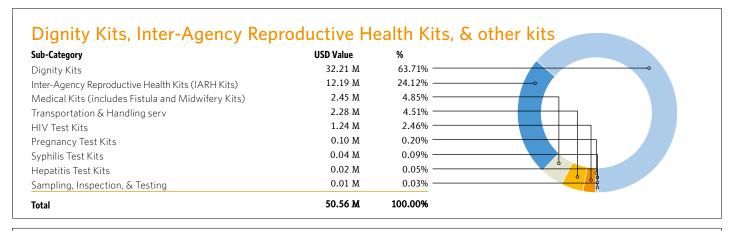


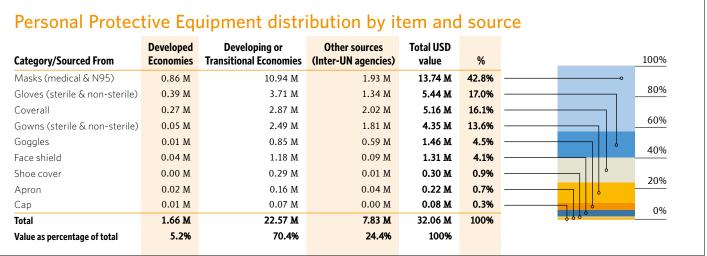
Total UNFPA Procurement by type and category

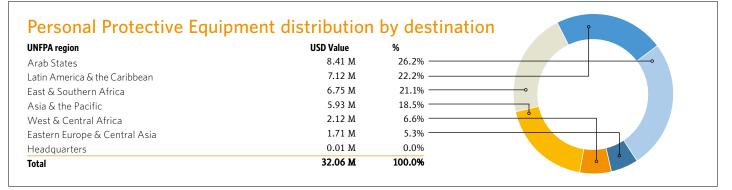
	Global Procurement					
Category/Procurement Type	Procurement on behalf of Country Offices	HQ Procurement	Procurement on behalf of Partners	Local Procurement	Total USD Value	%
Contraceptives (incl. inspection, testing, freight and other associated costs)	165.48 M	0.01 M	24.12 M	0.61 M	190.22 M	40.2%
Medical Devices (incl. inspection, testing, freight and other associated costs)	27.35 M		0.39 M	31.73 M	59.47 M	12.6%
Dignity Kits, Inter-Agency Reproductive Health Kits, & other kits (incl. freight and other associated costs)	27.79 M		0.94 M	21.82 M	50.56 M	10.7%
IT & Communications	9.59 M	12.31 M	2.83 M	19.50 M	44.23 M	9.3%
Premises, Rent, Purchase, Construction & Alteration	0.08 M	8.78 M		24.75 M	33.62 M	7.1%
Management, Evaluation & Administrative Services	0.00 M	5.73 M		21.45 M	27.19 M	5.7%
Freight, Transport, Handling, Storage & Custom Clearance (other)	3.53 M	0.05 M	0.06 M	12.83 M	16.47 M	3.5%
Pharmaceuticals (incl. inspection, testing, freight and other associated costs)	11.87 M	0.01 M	0.19 M	2.26 M	14.32 M	3.0%
Vehicles	7.40 M			4.45 M	11.85 M	2.5%
Office Furniture, Equipment & Supplies	0.21 M	0.26 M	0.02 M	10.63 M	11.12 M	2.3%
Printing, Publication & Promotional Services	0.03 M	0.49 M		8.93 M	9.45 M	2.0%
Travel Services, Events & Hospitality	0.01 M	0.09 M		5.12 M	5.22 M	1.1%
Total	253.34 M	27.73 M	28.55 M	164.09 M	473.71 M	100%
% of Total Procurement	53.5%	5.9%	6.0%	34.6%	100%	
Total Freight, Transport, Handling, Storage & Custom Clearance	15.28 M	0.05 M	2.78 M	12.81 M	30.93 M	6.5%

Total UNFPA Procurement by source and category

Category/Sourced From	Developed Economies	Developing or Transitional Economies	Other sources (Inter-UN agencies)	USD Value	%
Contraceptives (incl. inspection, testing, freight and other associated costs)	148.94 M	41.26 M	0.01 M	190.22 M	40.2%
Medical Devices (incl. inspection, testing, freight and other associated costs)	11.46 M	35.18 M	12.83 M	59.47 M	12.6%
Dignity Kits, Inter-Agency Reproductive Health Kits, & other kits (incl. freight and other associated costs)	16.56 M	32.59 M	1.40 M	50.56 M	10.7%
IT & Communications	26.80 M	17.29 M	0.14 M	44.23 M	9.3%
Premises, Rent, Purchase, Construction & Alteration	12.62 M	16.92 M	4.08 M	33.62 M	7.1%
Management, Evaluation & Administrative Services	9.51 M	16.46 M	1.22 M	27.19 M	5.7%
Freight, Transport, Handling, Storage & Custom Clearance (other)	3.84 M	11.04 M	1.59 M	16.47 M	3.5%
Pharmaceuticals (incl. inspection, testing, freight and other associated costs)	11.05 M	3.19 M	0.09 M	14.32 M	3.0%
Vehicles	1.75 M	3.42 M	6.68 M	11.85 M	2.5%
Office Furniture, Equipment & Supplies	0.73 M	9.94 M	0.45 M	11.12 M	2.3%
Printing, Publication & Promotional Services	0.88 M	8.51 M	0.05 M	9.45 M	2.0%
Travel Services, Events & Hospitality	0.25 M	4.71 M	0.26 M	5.22 M	1.1%
Total	244.38 M	200.51 M	28.82 M	473.71 M	100%
% of Total Procurement	51.6%	42.3%	6.1%	100%	







In the context of UNFPA Procurement, the terms below shall mean the following:

Inter-Agency Reproductive Health Kits (IARH Kits)

Kits designed to respond to emergency needs of obstetric and newborn care prenatal and postnatal care, clinical management of rape, contraceptive choice and prevention and treatment of sexually transmitted infections.

Procurement on behalf of Country Offices and HQ

Procurement undertaken by UNFPA Procurement Services Branch, Copenhagen on behalf of UNFPA Country Offices and UNFPA Headquarters for programmes and administrative purposes.

Procurement on behalf of Partners

Procurement undertaken by UNFPA Procurement Services Branch,
Copenhagen with no direct UNFPA programme component, at the
request and on behalf of Governments, inter-governmental organizations,
non-governmental organizations, or United Nations entities including
specialized agencies, funds, programmes, and subsidiary organs.

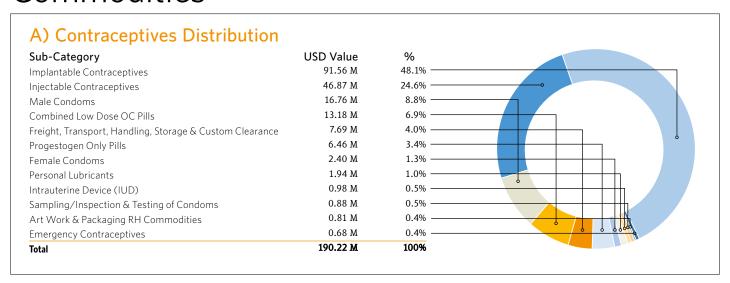
Global Procurement

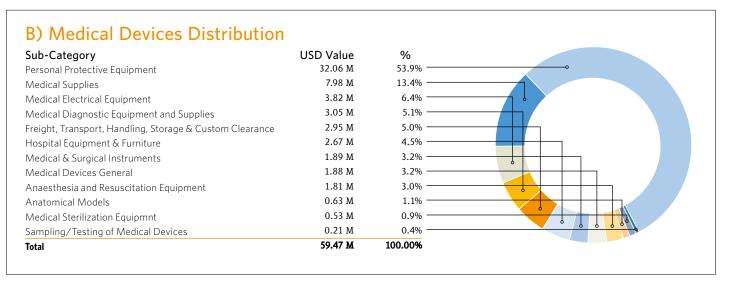
Procurement undertaken by UNFPA Procurement Services Branch, Copenhagen.

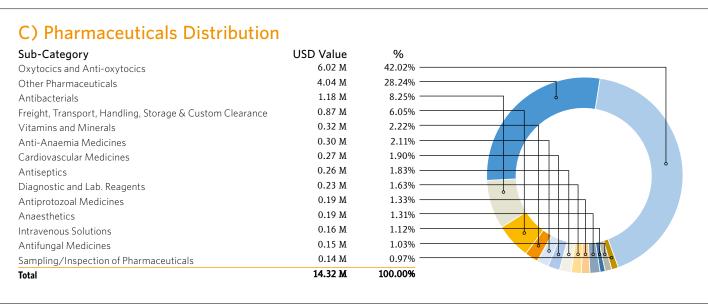
Local Procurement

Procurement undertaken directly by UNFPA country offices and UNFPA regional offices for programmes and administrative purposes.

UNFPA Procurement of Reproductive Health Commodities







^{*}Other pharmaceuticals include: Analgesics, Miscellaneous, Anthelminthics, Respiratory Tract Medicines, Antimalarial Medicines, Antispasmodic Medicines, Antiviral Medicines

Geographical Analysis of UNFPA Procurement

A) Procurement from Developed Economies

		Dignity Kits, Inter- Agency Reproductive	Medical		Other		
Vendor Country Names*	Contraceptives	Health Kits, & other kits	Devices	Pharmaceuticals		USD Value	%
Netherlands (M)	36.87 M	13.62 M	6.46 M	8.48 M	1.27 M	66.70 M	27.29%
Germany (M)	52.80 M		1.44 M		0.53 M	54.77 M	22.41%
United States of America	0.09 M	0.05 M	1.68 M		25.93 M	27.76 M	11.36%
Belgium	25.82 M		0.12 M		0.68 M	26.61 M	10.89%
Denmark (M)	13.27 M	0.95 M	0.42 M	0.94 M	10.27 M	25.86 M	10.58%
United Kingdom (M)	19.42 M		0.15 M		5.95 M	25.52 M	10.44%
Canada (M)					2.80 M	2.80 M	1.14%
Spain		1.73 M			0.26 M	1.99 M	0.81%
Italy	0.59 M	0.01 M	0.42 M	0.03 M	0.57 M	1.62 M	0.66%
Latvia				1.58 M	0.00 M	1.58 M	0.65%
Gibraltar			0.10 M		1.33 M	1.43 M	0.58%
Switzerland (M)	0.00 M				1.36 M	1.36 M	0.56%
Other	0.08 M	0.20 M	0.67 M	0.01 M	5.44 M	6.40 M	2.62%
Total	148.94 M	16.56 M	11.46 M	11.05 M	56.38 M	244.38 M	100.00%
% Total	60.95%	6.77%	4.69%	4.52%	23.07%	100.00%	

B) Procurement from Developing or Transitional Economies

		Dignity Kits, Inter- Agency Reproductive	Medical		Other		
Vendor Country Names	Contraceptives	Health Kits, & other kits	Devices	Pharmaceuticals		USD Value	%
India	24.11 M		1.36 M	0.70 M	2.04 M	28.20 M	14.06%
Turkey		11.31 M	0.56 M	0.00 M	5.55 M	17.42 M	8.69%
China	6.02 M	0.03 M	8.51 M	0.26 M	0.72 M	15.53 M	7.75%
Yemen		1.94 M	0.94 M		5.85 M	8.74 M	4.36%
Malaysia	7.50 M				0.07 M	7.57 M	3.78%
Lebanon		5.00 M	0.95 M		0.53 M	6.49 M	3.24%
Democratic Republic of the Congo		1.04 M	0.26 M		3.83 M	5.12 M	2.56%
Mali		0.13 M	0.36 M	0.00 M	3.39 M	3.89 M	1.94%
South Africa		0.10 M	1.44 M		1.93 M	3.46 M	1.72%
Sudan		0.38 M	1.20 M	0.02 M	1.84 M	3.44 M	1.729
Thailand	2.93 M	0.00 M			0.47 M	3.41 M	1.709
Honduras	0.00 M	0.50 M	1.25 M		1.41 M	3.17 M	1.58%
Other	0.70 M	12.17 M	18.36 M	2.20 M	60.65 M	94.08 M	46.929
Total	41.26 M	32.59 M	35.18 M	3.19 M	88.28 M	200.51 M	100.00%
% Total	20.58%	16.26%	17.55%	1.59%	44.03%	100.00%	

C) Procurement from Other Sources (Inter-UN Agencies)

UN Agency	UNICEF Supply Division	UNOPS	World Food Programme	UNDP	Other UN agencies	USD Value	%
Medical Devices	9.36 M	0.26 M	2.14 M		1.08 M	12.83 M	44.54%
Vehicles		5.91 M	0.34 M	0.00 M	0.43 M	6.68 M	23.18%
Premises, Rent, Purchase, Construction & Alteration		0.06 M	0.38 M	0.40 M	3.25 M	4.08 M	14.17%
Freight, Transport, Handling, Storage & Custom Clearance	0.02 M	0.42 M	0.57 M	0.05 M	0.53 M	1.59 M	5.53%
Dignity Kits, Inter-Agency Reproductive Health Kits, & other kits	1.26 M		0.15 M			1.40 M	4.87%
Other Categories*	0.07 M	0.00 M	0.39 M	0.42 M	1.34 M	2.22 M	7.71%
Total	10.71 M	6.64 M	3.96 M	0.87 M	6.63 M	28.82 M	100.00%
% Total	37.16%	23.05%	13.75%	3.04%	23.00%	100.00%	

^{*}M - Major Donor Countries

^{**}Other Categories include: Management, Evaluation & Administrative Services; Office Furniture, Equipment & Supplies; Travel Services, Events & Hospitality; IT & Communications; Pharmaceuticals; Printing, Publication & Promotional Services; and Contraceptives.

Top 50 Vendors

	Vendor Name	Vendor Country*	USD Value**	% of Total Procurement
1.	BAYER AG	Germany	52.80 M	11.1%
2.	NV ORGANON	Netherlands	36.87 M	7.8%
3.	PFIZER SERVICE COMPANY BVBA	Belgium	25.79 M	5.4%
4.	MYLAN LABORATORIES LIMITED	India	18.82 M	4.0%
5.	WOMANCARE GLOBAL TRADING CIC	United Kingdom of Great Britain and Northern Ireland	17.53 M	3.7%
6.	THE MEDICAL EXPORT GROUP BV	Netherlands	14.32 M	3.0%
7.	IMRES	Netherlands	13.27 M	2.8%
8.	RAM DIS TICARET A S	Turkey	11.40 M	2.4%
9.	MISSIONPHARMA A/S	Denmark	10.94 M	2.3%
10.	UNICEF SUPPLY DIVISION	Denmark	10.71 M	2.3%
11.	KAREX INDUSTRIES SDN BHD	Malaysia	7.36 M	1.6%
12.	605 3RD AVE FEE LLC	United States of America	6.94 M	1.5%
	ATEA A/S	Denmark	6.66 M	1.4%
14.	UNOPS	Denmark	6.64 M	1.4%
15.	PLANSON INTERNATIONAL CORPORATION	United States of America	4.89 M	1.0%
16.	PEAK INTERNATIONAL TRADE (TIANJIN)CO LTD	China	4.82 M	1.0%
17.	MR RAMI KABALAN	Lebanon	4.21 M	0.9%
18.	KUEHNE AND NAGEL INC	Denmark	4.17 M	0.9%
19.	GUANGZHOU DOUBLE ONE LATEX PRODUCTS	China	4.05 M	0.9%
20.	World Food Programme	Italy	4.03 M	0.9%
21.	ADECCO	Switzerland	3.75 M	0.8%
22.	SURETEX LIMITED	Thailand	2.96 M	0.6%
23.	ORACLE AMERICA INC	United States of America	2.55 M	0.5%
24.	BDO LLP	United Kingdom of Great Britain and Northern Ireland	2.22 M	0.5%
25.	TERSHEED FOR TRADING AND SERVICES	Yemen	1.98 M	0.4%
26.	GUILIN ZIZHU LATEX CO LTD	China	1.96 M	0.4%
27.	CUPID LIMITED	India	1.93 M	0.4%
28.	THE FEMALE HEALTH COMPANY	United Kingdom of Great Britain and Northern Ireland	1.89 M	0.4%
29.	JOSE MIGUEL POVEDA S A	Spain	1.73 M	0.4%
30.	ALNADA CENTER FOR COM AG&SHIPS SERVICES	Yemen	1.70 M	0.4%
31.	CANADEM	Canada	1.60 M	0.3%
32.	INDUS MEDICARE LIMITED	India	1.56 M	0.3%
33.	SEASON GLOBAL LTD	South Sudan	1.55 M	0.3%
34.	EON IMPORT AND EXPORT CO LIMITED	China	1.49 M	0.3%
35.	TOYOTA	Japan	1.58 M	0.3%
36.	DAMCO	Denmark	1.48 M	0.3%
37.	FLEISCHHACKER GMBH AND CO. KG	Germany	1.22 M	0.3%
38.	SCAN GLOBAL LOGISTICS	Denmark	1.07 M	0.2%
39.	THINK DIGITAL SOLUTIONS LTD	United Kingdom of Great Britain and Northern Ireland	1.02 M	0.2%
40.	GRINDEKS	Latvia	1.28 M	0.3%
41.	DANOFFICE IT APS	Denmark	0.99 M	0.2%
42.	ETS C'EST CHIC OLAIFE	Democratic Republic of the Congo	0.97 M	0.2%
43.	IDA Foundation	Netherlands	0.96 M	0.2%
44.	MYTHICS INC	United States of America	0.93 M	0.2%
45.	ALWAHA FOR SUPPLIES	Sudan	0.93 M	0.2%
46.	TECHNORAD IMP	Yemen	0.92 M	0.2%
47.	UNITED NATIONS (AFAI2)	Afghanistan	0.92 M	0.2%
48.	ATTITUDE EVENTS PVT LTD	India	0.92 M	0.2%
49.	LOGISTICA HUMANITARIA S A	Panama	0.91 M	0.2%
50.	INTERNATIONAL COMPUTING CENTRE	Switzerland	0.85 M	0.2%

^{*} Country reflects the location of a vendor's commercial office which in some cases might be different from the location of manufacture.

Compiled by: UNFPA Procurement Services Branch \mid Copenhagen, Denmark unfpa.org/procurement \mid procurement@unfpa.org



 $[\]hbox{$\star* Total amount includes freight transportation services where applicable.}$